

When Shaws of Darwen was founded in the closing years of the 19th century, we had a vision – to make the finest handcrafted fireclay sinks in the whole of England.

Today, some 120 years on, that vision has been more than realised; Shaws now enjoys, not only a national, but a worldwide reputation for the beauty, quality, craftsmanship and sheer practicality of our unique artisan products.

We're immensely proud of our heritage, and the fact that our sinks are still handcrafted at our premises in the same quiet corner of North West England as they were when we first started out on Valentine's Day 1897. We're also extremely proud that the techniques lovingly used by our time-served craftsmen haven't changed in all those years.

So much so, every handmade Shaws sink carries an impression on its base of the name of the master craftsman who created it. This, along with our Certificate of Authenticity, is your assurance that your investment has been handcrafted for life.





OUR HANDCRAFTED

COLLECTIONS

– 13 –

The Original Collection

– 19 –

The Contemporary Collection

– 27 –

The Inset & Undermount Collection

- 33 -

The Brassware Collection

- 41 -

The Embellishment Collection

- 46 -

Care & Maintenance

- 48 -

Our Lifetime Warranty



OUR PROCESS


Handcrafted for Life

Iconic, timeless, aspirational and tactile, each sink is an original design, handcrafted to give a lifetime of service and pleasure. At Shaws we don't believe in mass production; we believe in quality, individuality and authenticity in all we do. It takes time to hand-make Shaws sinks, between three to four weeks in total, using time-honoured techniques that have been passed down from master craftsman to apprentice for well over a century.

Known as 'slip casting', the process begins with a mixture of locally sourced clay and water being poured into porous moulds – by hand, naturally.

When the newly formed sinks are dry enough, craftsmen remove them from their moulds before getting to work doing what they do best – expertly hand-finishing these artisan products through a process of sponging and 'fettling' to create a smooth surface.

It's at this stage that the master craftsman proudly imprints his name on the base of his creation, before leaving the sink to gradually dry out for a period of over 40 hours. Only then are the sinks deemed ready to be prepared with a first coat of glaze, before being glazed for a second time to improve the feel and durability of the product. Firing in specially designed kilns at temperatures of over 1200 degrees Celsius completes this rigorous process.





OUR BELIEFS

Pride & Passion



First and foremost, Shaws is a company that believes wholeheartedly in delivering on **our promise**:


To make the most beautiful, practical, handcrafted fireclay sinks in the world.

We believe in being authentic in all we do, using traditional, time-honoured techniques to produce iconic products that grace the finest establishments and homes the world over.

We believe that our reputation for delivering quality and reliability is as important as producing timeless and elegant design pieces; that's why every Shaws sink comes with a lifetime guarantee.

We believe that every sink that bears the Shaws name should be a thing of beauty, a unique creation, with a charm and character all of its own, bearing testament to the skill and expertise of the master craftsman who lovingly and painstakingly created it.





- ORIGINAL -

With its inspired design and timeless appeal, a sink from our Original Collection makes the perfect, iconic focal point for any traditional styled kitchen.

But more than that, like all Shaws products, these artisan fireclay sinks, with their original designs and details, are handcrafted. What's more, we still use age-old techniques, making them look and feel truly beautiful.



THE - ORIGINAL -**COLLECTION**

Traditional, beautiful and practical, the Original Collection represents our premium offering, designed to provide you with a sink of substance, created to add authenticity, charm and character to your room.

All our sinks come in a choice of white or biscuit.



- EGERTON -

Features include: Double bowl sink with offset dividing wall. Unique patterned front. No overflows. 3½" waste outlets suitable for basket strainers or waste disposers.

Dimensions:

997 x 470 x 255mm.





- ENTWISTLE -

Features include: Large single bowl sink. Unique patterned front. 3 hole overflow. Standard 31/2" waste outlet to accommodate basket strainer or waste disposer.

Dimensions:

760 x 460 x 255mm.

- EDGWORTH -

Features include: Double bowl sink with offset dividing wall. Plain front. No overflows. 31/3" waste outlets for basket strainers or waste disposers.

997 x 470 x 255mm.



- RIBCHESTER -

Available as 800 and 1000 wide.

Features include: Double bowl sink with central dividing wall. Distinctive fluted front. 3 hole overflows. $3\frac{1}{2}$ " waste outlets suitable for basket strainers or waste disposers.

Dimensions:

Ribchester 800 - 795 x 465 x 234mm. Ribchester 1000 – 997 x 465 x 234mm.

- BOWLAND -

Available as 600 and 800 wide.

Features include: Distinctive fluted front. 3 hole overflow. Central 31/2" waste outlet for basket strainer or waste disposer.

Bowland 600 - 595 x 465 x 220mm. Bowland 800 - 797 x 535 x 220mm.



- RIBBLESDALE -

Features include: Pre-formed tap holes and soap recesses. Tap hole centres 185mm.
3 hole overflow. Central 3½" waste outlet suitable for basket strainer or waste disposer.

Dimensions:

595 x 547 x 260mm.





- LONGRIDGE -

Features include: Integral drainer. 3 hole overflow. 3½" waste outlet suitable for basket or waste disposer.

Dimensions:

897 x 460 x 240mm.


- PENNINE -


Features include: Weir overflow. 3½" waste outlet suitable for basket strainer or waste disposer. Special overflow adaptor kit to fit waste disposer or basket strainer.

Dimensions:

595 x 460 x 255mm.







THE

- CONTEMPORARY -

COLLECTION

We've combined modern design and traditional craftsmanship to create our elegantly stylish Contemporary Collection.

Beautiful and tactile, these artisan fireclay sinks are handcrafted, using traditional techniques, making them practical and hardwearing.

Choose from a wide variety of inspired styles, such as our iconic Butler and Shaker sinks, all of which are beautifully proportioned with clean lines and tighter corners to perfectly suit contemporary kitchen spaces.



THE - CONTEMPORARY - COLLECTION

A truly timeless collection of lasting quality designed to add timeless character and personality to the most contemporary of rooms.

All our sinks come in a choice of white or biscuit.



- BUTLER -

Available as 600, 800 and 900 wide.

Features include: Central $3\frac{1}{2}$ " waste outlet suitable for basket strainer or waste disposer. Round overflow.

Dimensions:

Butler 600 - 595 x 460 x 255mm.

Butler 800 – 795 x 460 x 255mm.

Butler 900 - 838 x 460 x 255mm.





- DOUBLE BOWL -

Available as 800 and 1000 wide.

Features include: Compact double bowl sink with central dividing wall. Central 3½" waste outlets suitable for basket strainers or waste disposers. Round overflows.

Dimensions:

Double 800 – 795 x 465 x 229mm. Double 1000 – 995 x 465 x 229mm.



- BUTLER 1000 -

Features include: Offset $3\frac{1}{2}$ " waste outlet suitable for basket strainer or waste disposer. Round overflow.

Dimensions:

914 x 460 x 255mm.

- PENDLE -

Features include: Slim wall single bowl sink with 1½" waste outlet to accommodate slotted waste. Weir overflow.

Dimensions

595 x 460 x 255mm.



*

- SHAKER SINGLE -

Features include: Large, deep single bowl sink with central $3\frac{1}{2}''$ waste outlet suitable for basket strainer or waste disposer. Round overflow.

Dimensions:

762 x 457 x 284mm.

- SHAKER DOUBLE -

Available as 800, 900 and 1000 wide.

Features include: Double bowl sink with dropped central dividing wall. Central 3½" waste outlets suitable for basket strainers or waste disposers.

Round overflows.

Dimensions:

Shaker Double 800 – 795 x 465 x 229mm. Shaker Double 900 – 895 x 465 x 229mm.

Shaker Double 1000 - 995 x 465 x 229mm.



– 20 –

– 21 –

- WATERSIDE -

Available as 600 and 800 wide.

Features include: Bow fronted single bowl sink with 3½" waste outlet to accommodate basket strainer or waste disposer. Round overflow.

Dimensions:

Waterside 600 – 597 x 530 x 220mm. Waterside 800 – 760 x 530 x 255mm.





- WHITEHALL -

Features include: Deep, generous single bowl sink that is suitable for laminate worktops.

Central 3½" waste outlet suitable for basket strainer or waste disposer. Round overflow.

Dimensions:

620 x 470 x 310 mm.

- BELFAST -

Features include: Traditional Weir overflow.

1½" waste outlet suitable for slotted

waste/plug and chain.

Dimensions:

595 x 460 x 255mm.









THE

- INSET & UNDERMOUNT -

COLLECTION

The elegant handcrafted fireclay ceramic sinks in our Inset & Undermount Collection, are beautifully designed and carefully proportioned to fit perfectly within modern-day kitchen spaces.

Ideal for sole use, or to complement our
Original and Contemporary Collection, these sinks
are popular for installation in secondary
preparation areas, such as kitchen island units.



THE - INSET & UNDERMOUNT COLLECTION

Beautiful and practical, these elegant, handcrafted products can be either inset or undermounted with any solid work surface such as granite, marble, quartz or solid wood.

All our sinks come in a choice of white or biscuit.



- BELTHORN -

Features include: inset or undermount sink.

No overflow. Central 3½" waste outlet suitable for basket strainer or waste disposer.

Dimensions:

381 x 381 x 191mm.





- INSET -

Available as 600 and 800 wide.

Features include: inset or undermount sink.

Round overflow. Central 3½" waste outlet suitable
for basket strainer or waste disposer.

Dimensions:

Inset 600 – 595 x 460 x 255mm. Inset 800 – 760 x 460 x 265mm.

- SQUARE -

Features include: inset or undermount sink. Round overflow. Central $3\frac{1}{2}$ " waste outlet suitable for basket strainer or waste disposer.

Dimensions:

460 x 460 x 191mm.



- BRINDLE -

Available as 600 and 800 wide.

Features include: inset or undermount sink.

Round overflow. 3½″ waste outlets suitable for basket strainers or waste disposers.

Dimensions:

Brindle 600 – 548 x 500 x 225mm. Brindle 800 – 760 x 500 x 225mm.

- ROUND -

Features include: inset or undermount sink.
Round overflow. Central 3½″ waste outlet suitable for basket strainer or waste disposer.

Dimensions:

460 Diameter x 191mm.







- BRASSWARE -

COLLECTION

The fusion of function and beauty; durability and desirability, the Shaws Brassware Collection is specially made in partnership with luxury tap manufacturer Perrin & Rowe®, a company renowned for their unrivalled quality and an exacting attention to detail.

Handcrafted in England, from the finest raw materials, these highly desirable taps are available in seven unique designs and a range of different finishes, each featuring bespoke ceramic indices bearing the Shaws seal of approval.



THE - BRASSWARE COLLECTION

A combination of timeless style and precision engineering ensures they not only look stunningly beautiful, put perform to perfection, making them the perfect partner for our full range of artisan, handcrafted sinks.

Our brassware comes in a choice of Chrome or Nickel (Gold also available on request).



Deck mounted bridge mixer with porcelain levers and Shaws ceramic hot

and cold indices, $\frac{1}{4}$ turn ceramic valves and extended length flexible tail pipes for easy installation. Minimum 0.2 bar pressure required.

Finishes:

Chrome | Gold | Nickel

- HAMBLETON -

Deck mounted bridge mixer with porcelain levers and Shaws ceramic hot and cold indices, ¼ turn ceramic valves and extended length flexible tail pipes for easy installation.

Minimum 0.2 bar pressure required.

Finishes:

Chrome | Gold | Nickel









- ELSWICK -

Monobloc sink mixer with crosshead handles and Shaws ceramic hot and cold indices, ¼ turn ceramic valves and extended length flexible tail pipes for easy installation.

Minimum 0.2 bar pressure required.

Finishes:

Chrome | Gold | Nickel

- 34 - HANDCRAFTED FOR LIFE

– 35 –

HANDCRAFTED FOR LIFE



- SILVERDALE -

Monobloc sink mixer with lever handles and Shaws laser etched hot and cold indices, ¼ turn ceramic valves and extended length flexible tail pipes for easy installation.

Minimum 0.2 bar pressure required.

Finish: Chrome



- WHITEWELL -

Monobloc sink mixer with lever handles and Shaws ceramic hot and cold indices, ¼ turn ceramic valves and extended length flexible tail pipes for easy installation.

Minimum 0.2 bar pressure required.

Finishes: Chrome | Gold | Nickel







- RIBBLE -

Monobloc sink mixer with porcelain levers and Shaws ceramic hot and cold indices, ¼ turn ceramic valves and extended length flexible tail pipes for easy installation.

Minimum 0.2 bar pressure required.

Finishes:
Chrome | Gold | Nickel







- CALDER -

Deck mounted bibcock taps with crosshead handles and Shaws ceramic hot and cold indices, ½ turn ceramic valves and extended length flexible tail pipes for easy installation.

Minimum 0.2 bar pressure required.

Finishes:

Chrome | Gold | Nickel

- 36 - HANDCRAFTED FOR LIFE

– 37 –

HANDCRAFTED FOR LIFE





THE

- EMBELLISHMENTS -

COLLECTION

From drainers to basket strainers, cleaning and care kits, we have a wide collection of accessories and accompaniments that have been carefully selected for their quality, function and style.

Rest assured that Shaws would include nothing less than the best to complement our world-class collections of handcrafted sinks and taps.



THE - EMBELLISHMENTS COLLECTION

A wide collection of accessories and accompaniments that have been carefully selected for their quality, function and style.

- FLUTED DRAINERS -

Available in two sizes.

Our durable fireclay drainers are handcrafted in two sizes.

Dimensions

Small: 460mm (W), 460mm (D), 50mm (H). Large: 610mm (W), 460mm (D), 50mm (H).

Available in white only







- BASKET STRAINERS -

Available as $3\frac{1}{2}$ " and $1\frac{1}{2}$ ".

Designed to compliment our sink ranges, our elegant $3 \% ^{\prime\prime}$ basket strainers are available in four finishes.

We also offer a 1½" strainer specifically designed to suit our Belfast and Pendle sinks.

Finishes:

Chrome | Gold | Nickel | Antique Bronze



Shown here in Chrome and Gold.



- PLUG AND CHAIN -

- WWW.SHAWSOFDARWEN.COM -

For our full range of accessories and products to lovingly care for your Shaws products, visit our website.



All Shaws fireclay products are handcrafted for life.



Shaws sinks are proven to be incredibly durable and long-lasting.

To keep your investment looking at its best, we recommend it be cleaned daily using a soft sponge or cloth and a non-abrasive cleaning product

– a simple solution of soap and water generally does an excellent job.

Although extremely hardwearing (being heatproof, and resistant to impact, chemicals, dirt & stain and odours) not even a Shaws fireclay sink is impervious to damage.

So, if a metal pan or cutlery marks the surface of your pride and joy, we have a range of accessories that will easily restore it to its original beauty.



BUILT FOR ENDURANCE



ODOUR RESISTANT



HEAT



IMPACT RESISTANT



RESISTANT



DIRT & STAI

DESIGNED FOR REASSURANCE



NATURAL MATERIAL



LIFETIME WARRANTY



COMPATIBLE



ANTIBACTERI



RECYCLABI

Our Warranty

At Shaws our promise to you is to provide the best sinks in the world, backed up with outstanding personal customer service.

That's why all our products are not only of exceptional quality, but carry comprehensive warranties to give you total peace-of-mind.



All Shaws sinks carry a **Lifetime** Warranty

PLEASE NOTE, our sink dimensions can vary by a plus or minus of 2%, as they are hand-made and shrink during firing. We therefore recommend that your kitchen fitter is aware of this and that no work surfaces or cabinets are cut before measuring your sink. Due to the handcrafted nature and weight of our sinks, we also recommend a specialist kitchen fitter installs your sink and that it is properly supported.

Please see website for warranty details of our sinks, taps and accessories.

www.shawsofdarwen.com

