
present.





In classic design, time becomes irrelevant. The past melds with the present in a celebration of enduring elegance and technical mastery.

The ultimate in refinement, these collections showcase the exquisite materials and quality craftsmanship of Waterworks. Their beauty is defined by clean proportions, precise execution and the values of the artisans who have shaped our designs and our company for more than four decades.

These are collections to enhance a bath and enchant its owner.

TABLE OF CONTENTS

FITTINGS	04	THE MUST-HAVES	100
Boulevard	06	Lighting	102
Foro	12	Knobs, Pulls & Hinges	104
Aero	18	Bars, Shelves & Hooks	106
Etoile	24	Mirrors	109
Julia	30	Bath Furniture	109
		Bath Furnishings	110
MOSAICS, SLABS & STONE	34		
		LET US HELP	112
The World of Mosaics	36		
Parramore	38	Service & Support	112
Behind the Design: Parramore Custom Mosaics	50	Contact Us	113
MasterPiece	54		
Luminaire	64		
Slabs	76		
Keystone	78		
FIXTURES	94		
Washstands	96		
Sinks	97		
Bathtubs	99		



SECTION 01


FITTINGS

BOULEVARD | FORO | AERO | ETOILE | JULIA

These signature collections embody our legacy of design exploration and time-honored craftsmanship.

Whether projecting formal architectural polish or traditional
European elegance, each design is engineered to endure—a feat of
unforgettable artistry and proven technology.






Boulevard Tub Filler with Handshower and Cross Handles in Nickel, Keystone Custom Fabricated Slab with Straight Edge in Nero Marquina Polished, Classic Rectangular Bathtub

BOULEVARD

Inspired by selections of 1930s silver serving pieces, Boulevard projects sophistication through its strong silhouette, lavish scale and crisp, elegant decoration.

7



ABOVE: Boulevard Lever Handle Thermostatic with Cross Handle Shutoff Trim in Unlacquered Brass, Boulevard Volume Control Valve Trim with Cross Handle in Unlacquered Brass, Boulevard Handshower on Hook with Metal Handle in Unlacquered Brass, Keystone Field Tile 12" x 12" x 3/8" in White Onyx Polished

RIGHT: Boulevard Faucet with Crystal Lever Handles in Nickel, MasterPiece Shaker Weave Grande Mosaic in Empress Green Polished and Calacatta Polished, Boulevard Glass Round Two Leg Washstand in Nickel with Keystone Boulevard Single Fabricated Slab 32" x 24" x 2" with Eased Edge in Calacatta Honed, Opus Metal Rectangular Stationary Mirror in Nickel, Addair Single Sconce, Pierre Container and Round Soap Dish







Low Profile Three Hole Deck Mounted Lavatory Faucet with Metal Cross Handles BDLS01



Volume Control Valve Trim with Metal Cross Handle* BDVC47



Low Profile Concealed Tub Filler with Handshower and Metal Cross Handles BDTF87



Single Robe Hook BDRH28





Low Profile Three Hole Deck Mounted Lavatory Faucet with Metal Lever Handles BDLS02



Volume Control Valve Trim with Metal Lever Handle*



Low Profile Concealed Tub Filler with Handshower and Metal Lever Handles BDTF88



Wall Mounted Three Piece Paper Holder BDPH19





Low Profile Three Hole Deck Mounted Lavatory Faucet with Crystal Lever Handles



Volume Control Valve Trim with Crystal Lever Handle* BDVC49



Low Profile Concealed Tub Filler with Handshower and Crystal Lever Handles BDTF89



24" Single Metal Towel Bar



Metal Lever Thermostatic with Metal Cross Handle Shutoff Trim* BDTH58



Wall Mounted Tub Spout BDTS82



24" Single Crystal Towel Bar BDTB03



Handshower on Hook with Metal Handle BDHS25




3 ½" Shower Head, Arm and Flange BDSH71




Single Tier Shelf BDSF24

FORO

With an unexpected play of historical references—from Georgian neoclassical profiles to finely etched vintage silver—Foro creates a striking formal statement through its strong sense of scale. The product of a collaboration with Thomas O'Brien, this elegant style carries the echo of something familiar yet feels distinctly of the moment.



Foro Faucet with Cross Handles in Nickel, Architectonics Handmade Field Tile $3'' \times 6''$ in Pewter Matte Solid, Lucerne Metal Two Leg Single Washstand in Nickel with $4\,^3/4''$ Built Up Straight Edge Carrara Honed Slab and Backsplash, Asscher Soap Dish, Canter Large Container, Engine Turned Pewter Soap Dispenser





LEFT: Foro Faucet with Lever Handles in Unlacquered Brass, MasterPiece Twill Stripe Petite Mosaic in Athens Gray Polished and Whitewood Polished, Opus Metal Round Single Two Leg Washstand in Unlacquered Brass with Keystone Opus Single Fabricated Slab 36" x 21 1/4" x 2" with Eased Edge in Imperial Danby Polished, Foro 24" Towel Bar, Luster Toothbrush Holder, Marseille Hand Towel and Wash Towel, Pierre Soap Dispenser

LEFT: Foro Faucet with Lever Handles in Unlacquered Brass,
MasterPiece Twill Stripe Petite Mosaic in Athens Gray Polished
and Whitewood Polished, Opus Metal Round Single Two Leg

ABOVE: Foro Volume Control Valve Trim with Cross Handle in
Nickel, Foro Thermostatic Control Valve with Lever Handle in
Nickel, Keystone Field Tile 24" x 36" in Bardiglio Dark Polished



Low Profile Three Hole Deck Mounted Lavatory Faucet with Metal Cross Handles FRLS01



Volume Control Valve Trim with Metal Cross Handle* FRVC01



Ceiling Mounted Shower Arm and Flange FRSH03

Arm and Flange FRSH30

Ceiling Mounted 10" Shower Rose,



Floor Mounted Exposed Tub Filler with Metal Handshower and Cross Handles FRXT60



Low Profile Three Hole Deck Mounted Lavatory Faucet with Metal Lever Handles FRLS10



Volume Control Valve Trim with Metal Lever Handle*



Wall Mounted Shower Arm and Flange FRSH02



Floor Mounted Exposed Tub Filler with Metal Handshower and Lever Handles FRXT70



Gooseneck Three Hole Deck Mounted Lavatory Faucet with Metal Cross Handles FRLS20



Two Way Diverter Valve for Thermostatic with Metal Cross Handle* FR2T01



Wall Mounted 6" Shower Rose, Arm and Flange FRSH10



Wall Mounted Tub Spout



Gooseneck Three Hole Deck Mounted Lavatory Faucet with Metal Lever Handles FRLS30



Two Way Diverter Valve for Thermostatic with Metal Lever Handle* FR2T10



Deck Mounted Exposed Tub Filler with Metal Handshower and Cross Handles FRXT40



Single Robe Hook FRRH01



Three Hole Wall Mounted Lavatory Faucet with Metal Cross Handles* FRLS60



Three Way Diverter Valve for Thermostatic with Metal Cross Handle* FR3T01



Deck Mounted Exposed Tub Filler with Metal Handshower and Lever Handles FRXT50



Wall Mounted Three Piece Paper Holder ERPH01



Three Hole Wall Mounted Lavatory Faucet with Metal Lever Handles*



Three Way Diverter Valve for Thermostatic with Metal Lever Handle* FR3T10



Wall Mounted Exposed Tub Filler with Metal Handshower and Cross Handles FRXT20



6" Wall Mounted Towel Ring FRTB01



Thermostatic Control Valve Trim with Metal Lever Handle* FRTH01



Handshower on Hook with Metal Handle FRHS01



Wall Mounted Exposed Tub Filler with Metal Handshower and Lever Handles FRXT30



24" Single Metal Towel Bar FRTB24



Aero Tub Filler with Handshower and Lever Handles in Unlacquered Brass, Keystone Fabricated Slabs, Field Tile $24'' \times 36''$, "A" Rail 1^{3} /4" $\times 12''$ and Standard Base $5'' \times 12''$ in Venato Polished, Luminaire Crosshatch Mosaic in Carrara Polished, Empire Freestanding Rectangular Bathtub

AERO

Two decades after its introduction, Waterworks first collaboration with Thomas O'Brien stands strong.

Inspired by the stepped and gadrooned details of 19th-century telescopes, Aero combines gentle,
refined lines with both contemporary and traditional touches.

A true original, reinterpreted to reflect modern sensibilities.



Aero Faucet with Cross Handles in Sovereign, Keystone Custom Fabricated Slab with Straight Edge and Backsplash with Cove Edge in Statuary Polished, Normandy Copper Sink in Nickel, Belden Custom Vanity in Antique Walnut with Mesh Doors, Aero Pulls, Andrian Soap Dish, Pierre Container



Low Profile Three Hole Deck Mounted Lavatory Faucet with Metal Cross Handles AELS01



AERO

Two Way Diverter Valve Trim for Thermostatic with Metal Cross Handle* AE2T01



Low Profile Concealed Tub Filler with Handshower and Metal Cross Handles AETF88



Wall Mounted Tub Spout AETS82



Low Profile Three Hole Deck Mounted Lavatory Faucet with Metal Lever Handles AELSO2



Two Way Diverter Valve Trim for Thermostatic with Metal Lever Handle* AE2T10



Low Profile Concealed Tub Filler with Handshower and Metal Lever Handles AETF89



One Hole Bidet Fitting with Cross Handles AEBF10



Gooseneck Three Hole Deck Mounted Lavatory Faucet with Metal Cross Handles AELS40



Three Way Diverter Valve Trim for Thermostatic with Metal Cross Handle* AE3T01



Deck Mounted Exposed Tub Filler with Handshower and Metal Cross Handles AEXT40



Single Robe Hook AERH01



Gooseneck Three Hole Deck Mounted Lavatory Faucet with Metal Lever Handles AELS50



Three Way Diverter Valve Trim for Thermostatic with Metal Lever Handle* AE3T10



Deck Mounted Exposed Tub Filler with Handshower and Metal Lever Handles AEXT50



Double Robe Hook AERH02



Volume Control Valve Trim with Metal Cross Handle* AEVC57



Handshower on Hook with Metal Handle AEHS25



Wall Mounted Exposed Tub Filler with Handshower and Metal Cross Handles AEXT20



Wall Mounted Three Piece Paper Holder AEPH01



Volume Control Valve Trim with Metal Lever Handle* AEVC59



2 ¾" Shower Head, Arm and Flange AESH72



Wall Mounted Exposed Tub Filler with Handshower and Metal Lever Handles AEXT30



Wall Mounted Towel Ring AETB04



Thermostatic Control Valve Trim with Metal Lever Handle* AETH58



Wall Mounted 5" Shower Head, Arm and Flange AESH10



Floor Mounted Exposed Tub Filler with Handshower and Metal Cross Handles AEXT60







24" Single Metal Towel Bar AETB24

ETOILE

The definition of time-honored European style. Etoile's cultural pedigree is evident in its design, a sophisticated choreography of gracious curves with rich classical appeal.



Etoile Tub Filler with Handshower and Cross Handles in Nickel, Parramore Anne Mosaic in Kay's Green Polished, Angora Tumbled and Afyon White Tumbled, Keystone Custom Fabricated Slab with Beveled Edge in Calacatta Polished, Candide Freestanding Oval Cast Iron Bathtub



 $Etoile\ Faucet\ (Curved\ Spout)\ with\ Cross\ Handles\ in\ Unlacquered\ Brass, Keystone\ Field\ Tile\ 6"\ x\ 12"\ in\ Agatha\ Polished,$ Keystone\ Custom\ Fabricated\ Slab\ and\ Backsplash\ with\ Ogee\ Edge\ in\ Agatha\ Polished

Uniquely versatile,
Etoile brings
European polish to
elegant spaces.



Low Profile Three Hole Deck Mounted Lavatory Faucet with Metal Cross Handles ETLS42



Etoile Thermostatic Control Valve Trim with Metal Cross Handle* ETTH26



Exposed Thermostatic System with 4 ½" Shower Rose and White Porcelain Lever Handle ETXS53

ETXS54



Wall Mounted Swing Arm Paper Holder ETPH37



Low Profile Three Hole Deck Mounted Lavatory Faucet with Metal Lever Handles ETLS43



Volume Control Valve Trim White Porcelain Hot Indice with Cross Handle* ETVC71

Volume Control Valve Trim

with Cross Handle*

White Porcelain Blank Indice



Exposed Thermostatic System with 8" Shower Rose, Handshower and White Porcelain Lever Handle ETXS58

Exposed Thermostatic System with

4 $\frac{1}{2}$ " Shower Rose, Handshower and White Porcelain Lever Handle



Wall Mounted Covered Paper Holder ETPH47



Low Profile Three Hole Deck Mounted Lavatory Faucet (Flared Spout) with Lever Handles



Ceiling Mounted 8" Shower Rose, Arm and Flange ETSH17





Exposed Tub Filler with Handshower and Cross Handles
ETXT60



24" Single Glass Towel Bar



Gooseneck Three Hole Deck Mounted Lavatory Faucet with Metal Cross Handles ETLS61



Ceiling Mounted 12 ¼" Shower Rose and Arm ETSH27



Wall Mounted Tub Spout ETTS62



25 %" Metal Hotel Rack ETHR01



Gooseneck Three Hole Deck Mounted Lavatory Faucet with Metal Lever Handles ETLS62



Wall Mounted 4 ½" Shower Rose, Arm and Flange ETSH85



One Hole Bidet Fitting with Cross Handles



Single Tier Shelf



Low Profile Two Hole Wall Mounted Lavatory Faucet (Straight Spout) with Cross Handles* ETLS66



Wall Mounted 8" Shower Rose, Arm and Flange ETSH19



Single Robe Hook ETRH19



Wall Mounted Rectangular Shower Caddy ETSC01



Low Profile Two Hole Wall Mounted Lavatory Faucet (Curved Spout) with Cross Handles*



Handshower on Hook with White Porcelain Handle ETHS37



Double Robe Hook ETRH63



28" Freestanding Metal Towel Rack ETTB93



 $\label{thm:continuous} \begin{tabular}{l} Julia Faucet in Nickel, Architectonics Handmade Decorative Field Tile Pin Welt 6" x 7" in Icewater Glossy Crackle, \\ Belle Epoque Two Leg Single Console, Modern Recessed Wood Medicine Cabinet (Painted), Cavea Soap Dish \\ \end{tabular}$

JULIA

Our unique spin on 1920s French country style. Julia's sculptural detailing and vintage references—like a graceful, high-profile spout—feel undeniably relevant while remaining rooted in the past.



Deck Mounted Marquee Lavatory Faucet with Metal Cross Handles JULS01



JULIA

High Profile Three Hole Wall Mounted Lavatory Faucet with Metal Lever Handles* JULS40



Thermostatic Control Valve Trim with Metal Lever Handle* JUTH60

JUTH61

Thermostatic Control Valve Trim with White Porcelain Lever Handle*



High Profile Concealed Tub Filler with Metal Handshower and Metal Cross Handles JUTF19



Deck Mounted Marquee Lavatory Faucet with Metal Lever Handles JULS10



High Profile Three Hole Wall Mounted Lavatory Faucet with White Porcelain Lever Handles* JULS41



Pressure Balance Control Valve Trim with White Porcelain Lever Handle* JUPB32

Pressure Balance Control Valve Trim with Metal Lever Handle* JUPB31



High Profile Concealed Tub Filler with Metal Handshower and Metal Lever Handles JUTF20



Low Profile Three Hole Deck Mounted Lavatory Faucet with Metal Cross Handles



High Profile One Hole Deck Mounted Lavatory Faucet with Metal Lever Handles JULS09



Pressure Balance with Diverter Trim with Metal Lever Handle* JUPB41

Pressure Balance with Diverter Trim with White Porcelain Lever Handle*



High Profile Concealed Tub Filler with Metal Handshower and White Porcelain Lever Handles



High Profile Three Hole Deck Mounted Lavatory Faucet with Metal Cross Handles JULS18



Volume Control Valve Trim with Metal Cross Handle* JUVC34



Handshower on Hook with Metal Handle JUHS11



Exposed Tub Filler with Handshower and Metal Lever Diverter JUXT02



High Profile Three Hole Deck Mounted Lavatory Faucet with Metal Lever Handles JULS20



Volume Control Valve Trim with Metal Lever Handle* JUVC50



Handshower on Hook with White Porcelain Handle JUHS12



Exposed Tub Filler with Handshower and White Porcelain Lever Diverter JUXT01



High Profile Three Hole Deck Mounted Lavatory Faucet with White Porcelain Lever Handles



Volume Control Valve Trim with White Porcelain Lever Handle* JUVC51



Handshower on Bar with Metal Handle JUHS01



Julia Wall Mounted Tub Spout JUTS17



High Profile Three Hole Wall Mounted Lavatory Faucet with Metal Cross Handles* JULS39



Thermostatic Control Valve Trim with Metal Cross Handle* JUTH59




Handshower on Bar with White Porcelain Handle JUHSO2

SECTION 02

MOSAICS, SLABS & STONE

PARRAMORE | MASTERPIECE | LUMINAIRE | KEYSTONE

A cut above. Beautiful, elegant and distinctive, our unparalleled mosaics and stone surfaces set an essential foundation for the classical bath.





Artisanal, custom mosaic design and fabrication at its best.

PAGE 38



MASTERPIECE

Timeless parquet inspired styles, set in stone.


PAGE 54




LUMINAIRE

Essential geometries and weaves with limitless applications.

PAGE 64





Parramore Cabochon Mosaic in Afyon White Polished, Plumeria Polished, Cashmere Honed and Bardiglio Polished, Candide Freestanding Oval Cast Iron Bathtub

Following centuries-old tradition, our Parramore stone mosaics stand out for their unique beauty and superior craftsmanship. In these thoroughly bespoke designs, skillfully executed from hand-cut tesserae or waterjet techniques, the possibilities are limitless. Personalize any of the classic styles in our archives or bring in your own design concept: whether it's a hand-drawn sketch, a fabric remnant or a wallpaper swatch, we will bring it to life as a stunning, one-of-a-kind environment.







Pinwale PMMOPW



Ikat PMMOIK



Geowave PMMOGE



Xander PMMOXA



Temple PMMOTM



Quilt Block



Origami PMMOOR



Stack PMMOSS



Dimitri PMMODM



Clara PMMOCL



Fortuna PMMOFO



Andromeda PMMOAM



Baby Blocks PMMOBB



Baby Blocks Grande PMMOBG



Twine PMMOTI



Scallop PMMOSL



Constance PMMOCO



Lyra PMMOLY



Lara PMMOLR



Colorforms PMMOCF



Galahad PMMOGA



Palladin PMMOPA



Delphi PMMODP



Theda PMMOTH



Lotus Lattice



Blossom PMMOBO



Ogee Vine



Solid with Tesserae Beatrice



Tesserae Beatrice



Lysander PMMOLS



Demeter PMMODT



Elsbeth PMMOEL



Athena PMMOAT



Flora PMMOFA



Marguerite PMMOMA



Europa



Anne PMMOAA



Oval Overlay PMMOOV



Alastair PMMOAL



Clio PMMOCE



Cabochon PMMOCB




Rolland PMMORO



Gentian PMMOGN



Tri-Petal



Parramore Clio Mosaic in Argent Blue Honed, Carrara Tumbled and Palomar Honed, Universal Shower Drain


PARRAMORE PARRAMORE








Birch РММОВІ






Femi PMMOFM




Zanzibar PMMOZA





Abrash PMMOAR



River Run PMMORV




Holden РММОНО




Eero PMMOEE



Tanner PMMOTA



Landry PMMOLA





Beni PMMOBE



.5cm Tatami PMMOT5



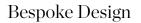
.5cm Tatami Blocks Diagonal PMMOT2



Simply Sticks PMMOSK








Choose from our vast portfolio or create your own original concept. Our design team will help you translate your vision into a timeless, truly personalized work of art.





Design Experience

Our world-class experts will guide you through the process.

We'll present you with drawings or renderings, samples and the specific lot photos that we'll use to create your one-of-a-kind mosaic.

Provide us with the dimensions and template of your space and we'll tailor the design to fit.


Unrivaled Material Assortment

Our uncompromising selection process ensures that we offer only the best-of-the-best stones, meticulously handpicked from the world's finest quarries for their exquisite color, movement, strength and rarity.



Fabrication Techniques

Each tesserae in our Parramore mosaic designs can be individually hand-clipped or perfectly cut by waterjet—a merging of artisanal techniques and modern-day technology.





Endless Options

Customize your mosaic by choosing from a full spectrum of stones as well as metal and glass accents. Then select your finish: polished, honed or—for a softer, old-world effect—tumbled.



Hand-Assembled

Pieced together by hand, these truly custom mosaics embody character and personality.

Each tesserae is carefully arranged to achieve a balanced composition through colorway and shape.

Artful Applications


Stone mosaics have unmatched power to transform a space.
Use a fading field of pale shades to bring depth and sophistication to a bath; stone parquet flooring to establish an elegant rhythm in a foyer or hallway; or a monogrammed border to truly personalize your shower.





MASTERPIECE

Referencing classic parquet designs, MasterPiece captures the beauty of stone with an unexpected interplay of its veining and shadings. Each pattern can be scaled up or down to suit your needs; natural variations in the stone add an artful, sophisticated feel.



MasterPiece Shaker Weave Grande Mosaic in Empress Green Polished and Calacatta Polished, Easton Rectangular Stool in Nickel

MASTERPIECE



Shaker Weave Petite



Shaker Weave Grande



Square Cut Petite



Kerf Block Grande MPMOKG



Lattice Hex Petite



MPMOHG




Square Cut Grande




Lattice Weave Petite



Lattice Weave Grande



MPMODP



Diamond Block Grande



Cornered Block Petite



Papyrus Petite



Papyrus Grande MPMOPG



Kerf Block Petite




Cornered Block Grande MPMOCG



Ribbon Weave Petite




Ribbon Weave Grande MPMORG




MasterPiece Kerf Block Grande Mosaic in Imperial Danby Polished and Saint Laurent Polished, Estrela Bath Towel, Gotham Bath Towel


MASTERPIECE




Octagon Weave Petite



Octagon Weave Grande




Inlay Petite MPMONP



Inlay Grande MPMONG



Fretwork Petite



Fretwork Grande



Parquet Petite




Parquet Grande MPMOUG




Woven Bands Petite



Woven Bands Grande



Triangle Street Petite



Triangle Street Grande



Bar Graphic Petite




Bar Graphic Grande



Twill Stripe Petite



Twill Stripe Grande






Ascend Petite



Ascend Grande





MasterPiece Lattice Hex Petite Mosaic in Ming Green Polished




Luminaire Square Mosaic in Aurora Polished, Carrara Polished and Bardiglio Polished, Pelham Metal Four Leg Single Washstand in Nickel

LUMINAIRE

Precisely cut, these hand-assembled mosaics come in a wide range of styles and color blends, creating graphic shapes and repeating patterns that transform walls and floors. The breadth of the assortment invites confident design decisions, making it easy to add interest to any environment.


LUMINAIRE LUMINAIRE





LMMS24


2cm x 4cm Stacked 2cm x 4cm Staggered



4cm x 6cm Stacked LMMS46

2cm Hand Clipped


LMMOHC



7cm Hexagon LMMOH7

3cm Hexagon


LMMOH3




2cm x 4cm Basketweave 3cm x 5cm Basketweave LMMOB3



4cm x 6cm Herringbone LMMOH4




1cm x 5cm Basketweave




4cm x 6cm Basketweave LMMOB4

2cm Staggered


LMSM02




7.5cm x 15cm Basketweave LMMOB7




Basketdot




1cm x 2cm Arc D'Midi




2cm x 4cm Arc D'Midi




Off-set




Square LMMOSQ



Sawtooth LMMOST



Penny Quilt



Cosmo LMMOCO




Luminaire 2cm x 4cm Basketweave Mosaic in Champagne Polished and Gascogne Blue Polished, Universal Metal Round Two Leg Washstand in Unlacquered Brass, Flueron Classic Towel Rack and Round Waste Can, Grano Hand Towel, Marseille Hand Towel

LUMINAIRE









Morning Star LMMOMS



Rubric LMMORU




Dobby LMMODB




Plainweave LMMOPW



Bolton LMMOBO




Royal LMMORO




Crossweave LMMOCW



Twill LMMOTW



Barweave LMMOBW




Dart LMMODA




V-Groove LMMOVG




Crosshatch LMMOCH



Oxford LMMOOX



Pinpoint LMMOPP



Leno LMMOLE



Arrow LMMOAR



Marker LMMOMA

LUMINAIRE








Dash LMMODS



Derby LMMODE




Flow LMMOFL




Buckle LMMOBU




Windmill LMMOWM



Constellation LMMOCN



Windowpane LMMOWP



Pyramid LMMOPY




Retro LMMORE




Rings LMMORI




Clover LMMOCL



Triangle Quilt LMMOTQ




Chainlink




Mesh LMMOME




Daisy LMMODI



Petals LMMOPE



Cellular LMMOCE







Proprietary Stone

Each of our raw slabs is handselected from the world's most respected quarries to meet our exacting standards for color, texture, strength and timelessness. We also offer exclusive access to some of the rarest, most exquisite stones imaginable.



Color Palette

Our slab palette matches the vast assortment in our Keystone Collection, from barely veined neutral hues to exotic stones that marry rich color and graphic movement.



A Wealth of Applications

With everything from statementmaking book-matched stone walls to elaborate curved backsplashes, we'll help you transform showers, clad entire walls, frame a fireplace, and enrich counters and floors throughout the home.



Confident Selection

Our design consultants help solidify your stone choice through a breadth of visual tools. Our digital library and lot photos allow you to identify material veining and surface activity, while our stone samples present color firsthand.



Customization Options


Bring your own touch to slabs with our bespoke capabilities.
Select from sophisticated polished or subtly honed finishes and choose your slab thickness. Further customize with distinctive edging details, from a crisp 90-degree angle to classic easing effects.



Comprehensive Service

A one-stop design resource, we'll help you plan your entire bath—design aesthetic to slab selection, layout to delivery logistics—and ensure that the experience is as memorable as the beautiful end result.

Our stones are hand-selected for their variety of size, color, surface activity and durability. Explore an unparalleled range of patterns, tones, textures and finishes—all curated to set the foundation of an inspired space.



Keystone Statuary Polished Fabricated Slab



Venato FIELD TILE: $6" \times 12"$ PH, $12" \times 24"$ PH, $6" \times 30"$ PH, $24" \times 36"$ PH, $12" \times 12"$ PH, $18" \times 18"$ PH, $24" \times 24"$ PH MOSAIC: 2 cm Stacked PH MOLDINGS: Pencil Liner $5'' \times 12"$ PH, $4" \times 12"$ PH Standard Base $5" \times 12"$ PH SLABS: 2 cm PH, 3 cm PH



Imperial Danby FIELD TILE: $6'' \times 18''^{P,H}$, $18'' \times 18''^{P,H}$ MOSAIC: 2.5cm Hexagon PH MOLDINGS: Stowe Rail $1\%'' \times 18''^{P,H}$, Stowe Base $6'' \times 18''^{P,H}$ SLABS: $2\text{cm}^{P,H}$, $3\text{cm}^{P,H}$, $5\text{cm}^{P,H}$



Petronelli FIELD TILE: $12'' \times 24''^{\rm H}$, $12'' \times 12''^{\rm P,H}$ MOSAIC: 2.5cm Stacked H, 2.5cm x 10cm Herringbone P MOLDINGS: Square Liner $34'' \times 12''^{\rm P,H}$



Plumeria FIELD TILE: 12" x 24" ^P SLABS: 2cm ^{P,H}



Cielo FIELD TILE: 12" x 24" P SLABS: 2cm PH, 3cm PH



Savoy FIELD TILE: 12" x 24" P, 12" x 12" P MOSAIC: 2cm Stacked P SLABS: 2cm PH, 3cm PH




Thassos Select FIELD TILE: $3" \times 6"$ PH, $6" \times 12"$ PH, $12" \times 12"$ PH, $18" \times 18"$ PH MOSAIC: 2cm Stacked PT, $12" \times 112"$ Staggered P, $12" \times 12"$ Stamps as Sem & Scm Basketweave P MOLDINGS: Pencil Liner %" 12" PH, "B" Rail $1 \times 12"$ PH Standard Base 5" 12" PH SLABS: 2cm PH, 12" PH SLABS: 12" PH SLABS: 12" PH SLABS: 12" PH SLABS: 12" PH 12" P



Calacatta FIELD TILE: $3'' \times 6''$ PH, $6'' \times 12''$ PH, $12'' \times 24''$ PH, $24'' \times 36''$ PH, $12'' \times 12''$ PH, $18'' \times 18''$ PH MOSAIC: 2cm Stacked PH, $\frac{1}{2}'' \times \frac{3}{4}''$ Staggered PH, 2.5cm Hexagon PH, 3'' Hexagon PH, 3cm $\times 5$ cm Basketweave PH, 1.5cm Hand Clipped H MOLDINGS: Pencil Liner $\frac{1}{2}'' \times 12''$ PH, $\frac{1}{4}'' \times 12''$ PH Standard Base $\frac{1}{4}'' \times 12''$ PH SLABS: $\frac{1}{4}$ cm PH, $\frac{1}$




Aurora FIELD TILE: $6" \times 12"$ PH, $12" \times 24"$ PH, $12" \times 12"$ PH MOSAIC: 2cm Stacked PH MOLDINGS: Pencil Liner $5\%" \times 12"$ PH, "A" Rail 1 $3\%" \times 12"$ PH Standard Base $5" \times 12"$ PH SLABS: 2cm PH, 3cm PH



Zephyr FIELD TILE: 3" x 6" $^{\rm P}$, 6" x 24" $^{\rm P}$, 12" x 24" $^{\rm P}$, 12" x 12" $^{\rm P}$ MOSAIC: 2.5cm Stacked $^{\rm P}$, Random Stripe $^{\rm P}$ MOLDINGS: Pencil Liner %" x 12" $^{\rm P}$, "A" Rail 1 %" x 12" $^{\rm P}$ SLABS: 2cm $^{\rm PH}$, 3cm $^{\rm P}$



Silver Lining FIELD TILE: 12" x 24" $^{\rm H}$, 6" x 36" $^{\rm H}$, 18" x 36" $^{\rm H}$ MOSAIC: 2cm Stacked $^{\rm H}$ MOLDINGS: Empire Rail $^3\!\!4$ " x 12" $^{\rm H}$ SLABS: 2cm $^{\rm H}$



Silver Quartzite FIELD TILE: 12" x 24" ^H SLABS: 2cm ^P



Agatha FIELD TILE: $6'' \times 12''$ PH, $12'' \times 24''$ PH, $12'' \times 12''$ PH MOSAIC: 2cm Stacked PH MOLDINGS: Pencil Liner $5''' \times 12''$ PH, "A" Rail 1 $\frac{3}{4}$ " $\times 12''$ PH Standard Base $5'' \times 12''$ PH SLABS: 2cm PH, 3cm PH

Photos are representative in color. Sizes are nominal and may vary. Please request samples, natural variation can occur. See pages 88-91 for mosaics, moldings and terminology.



Statuary FIELD TILE: $3'' \times 6''$ PH, $6'' \times 12''$ PH, $12'' \times 24''$ PH, $12'' \times 12''$ PH, $18'' \times 18''$ PH MOSAIC: 2cm Stacked PH, $\cancel{k}'' \times \cancel{k}''$ Staggered PH, 2.5cm Hexagon PH, 3'' Hexagon PH MOLDINGS: Pencil Liner $\cancel{k}'' \times 12''$ PH, $\cancel{k}'' \times 12''$ PH Standard Base $5'' \times 12''$ PH SLABS: 2cm PH, 3cm PH



Carrara
FIELD TILE: 3" x 6" PH, 6" x 12" PH, 3" x 16" PH, 12" x 24" PH, 12" x 12" PH, 18" x 18" PH, 12" Hexagon H
MOSAIC: 2cm Stacked PH, ½" x 1 ½" Staggered P, 1 ½" x 3 ¾" Staggered PH, 1.5cm x 3cm Herringbone P, 3cm x 6cm Herringbone P, 2.5cm Hexagon PH, 2" Hexagon PH, 3" X 5cm X 5cm Basketweave P, 1.5cm Hand Clipped H
MOLDINGS: Pencil Liner %" x 12" PH, "A" Rail 1 ¾" x 12" PH
Standard Base 5" x 12" PH
SLABS: 2cm PH, 3cm PH, 5cm PH



Palissandro FIELD TILE: 12" x 24" P MOSAIC: 2cm Stacked P MOLDINGS: Empire Rail ¾" x 12" P SLABS: 2cm P, 3cm P




Bardiglio Dark FIELD TILE: $6" \times 12"$ PH, $12" \times 24"$ PH, $6" \times 30"$ PH, $24" \times 36"$ PH, $12" \times 12"$ PH, $18" \times 18"$ PH, $24" \times 24"$ PH, $12" \times 24"$ PH, $12" \times 12"$ PH, $12" \times 12"$ PH, $12" \times 12"$ PH, $12" \times 12"$ PH, $13 \times 12"$ PH



Aran Gray FIELD TILE: 12" x 24" $^{\rm H}$, 12" x 12" $^{\rm H}$ SLABS: 2cm $^{\rm H}$, 3cm $^{\rm H}$

KEYSTONE KEYSTONE



Piedmont Blonde FIELD TILE: 8" x 16" HH, 16" x 24" HH, 8" x 8" HH, 16" x 16" HH SLABS: 2cm ^H



Vanilla Cream FIELD TILE: 6" x 12" P.H, 12" x 24" P.H, 12" x 12" P.H, 16" x 16" P.H MOSAIC: 2cm Stacked P,H MOLDINGS: Pencil Liner %" x 12" PH, "A" Rail 1 %" x 12" PH Standard Base 5" x 12" PH SLABS: 2cm P,H, 3cm P,H



Crema D'Orcia FIELD TILE: 12" x 12" H, 12" x 24" MOLDINGS: Bamboo Rail 1 ¾" x 12" H, Bamboo Base 4 ¾" x 12" ^H



White Onyx FIELD TILE: 12" x 12" $^{\rm PH}$ MOSAIC: 2.5cm Stacked $^{\rm PH}$ MOLDINGS: Pencil Liner $5\!\!\!/$ " x 12" $^{\rm PH}$, "A" Rail 1 $5\!\!\!/$ " x 12" $^{\rm PH}$ Standard Base 5" x 12" $^{\rm PH}$ SLABS: 2cm P, 3cm H



Alpaca FIELD TILE: 10" x 20" H MOSAIC: 2cm Stacked ^H
MOLDINGS: Empire Rail ¾" x 20" ^H
SLABS: 2cm ^H, 3cm ^H



Silver Cloud FIELD TILE: 2 ½" \times 20" $^{\rm H}$, 5" \times 20" $^{\rm H}$, 10" \times 20" $^{\rm H}$ MOSAIC: 2cm Stacked ^H
MOLDINGS: Empire Rail ¾" x 20" ^H SLABS: 2cm ^H, 3cm ^H



FIELD TILE: 12" x 24" P SLABS: 2cm P,H, 3cm P,H



FIELD TILE: 12" x 24" P MOSAIC: 2cm Stacked P MOLDINGS: Empire Rail ¾" x 12" P



FIELD TILE: 6" x 12" P.H, 12" x 24" P.H, 12" x 12" P.H MOSAIC: 2cm Stacked P,H SLABS: 2cm P,H, 3cm P,H



FIELD TILE: 12" x 24" P.H, 12" x 12" P.H SLABS: 2cm P,H




FIELD TILE: 12" x 24" H MOSAIC: 2.5cm Stacked FT MOLDINGS: Empire Rail %" x 12" F SLABS: 2cm F, 3cm F



Thunder Cloud **DISCONTINUED**



Silk Georgette FIELD TILE: 12" x 24" ^H SLABS: 2cm P,H



Photos are representative in color. Sizes are nominal and may vary. Please request samples, natural variation can occur. See pages 88-91 for mosaics, moldings and terminology.



Carlotta FIELD TILE: 12" x 24" H SLABS: 2cm P



FIELD TILE: 6" x 12" PH, 3" x 16" H, 12" x 24" PH, 12" x 12" ^{P,H}, 16" x 16" ^{P,H} MOSAIC: 2cm Stacked P.H.T, ½" x 1¾" Staggered P, 1%" x 3%" Staggered ^T, 1.5cm x 3cm Herringbone ^{P,T}, 3cm x 6cm Herringbone P, 2.5cm Hexagon P,T, 2" Hexagon ^P, 3cm x 5cm Basketweave ^P MOLDINGS: Pencil Liner %'' x 12" P,H , "A" Rail 1 %'' x 12" P,H Standard Base 5" x 12" P,H SLABS: 2cm P,H, 3cm P,H



Raven FIELD TILE: 10" x 20" H MOSAIC: 2cm Stacked $^{\rm H}$ MOLDINGS: Empire Rail $^3\!\!4''$ x 20" $^{\rm H}$ SLABS: 2cm $^{\rm H}$, 3cm $^{\rm H}$



Vulcan FIELD TILE: 12" x 24" H



FIELD TILE: $6" \times 12"$ H, $3" \times 16"$ H, $12" \times 24"$ H, $12" \times 12"$ H, 16" x 16" ^H MOSAIC: 2cm Stacked ^H, 2" Stacked ^H, 2.5cm Hexagon ^H, 3" Hexagon ^H MOLDINGS: Empire Rail ½" x 12" $^{\rm H}$, Standard Base 5" x 12" $^{\rm H}$ SLABS: 2cm ^H, 3cm ^H



Piedmont FIELD TILE: $8" \times 16"$ H.HH, $16" \times 24"$ H.HH, $8" \times 8"$ H.HH, $16" \times 16"$ H.HH, $24" \times 24"$ H.HH MOSAIC: 2cm Stacked H MOLDINGS: Empire Rail $34" \times 16"$ H SLABS: 2cm H, 3cm H



Nero Marquina FIELD TILE: $6" \times 12"$ P.H, $12" \times 12"$ P.H MOSAIC: 2cm Stacked P.H, 2.5cm Stacked T MOLDINGS: Pencil Liner $\%" \times 12"$ P.H, "A" Rail 1 $34" \times 12"$ P.H Standard Base $5" \times 12"$ P.H SLABS: 2 cm P.H, 3 cm P.H



Portoro Gold FIELD TILE: 12" x 12" ^P SLABS: 2cm ^P




Carrara Antiqued FIELD TILE: 10" x 16" ^A, 16" x 16" ^A SLABS: 2cm ^A




Carrara Restored FIELD TILE: $10'' \times 16''^R$, $16'' \times 16''^R$ SLABS: $2cm^R$



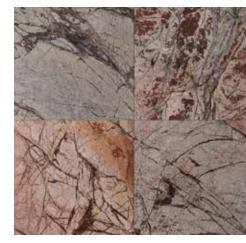
Ash Antiqued FIELD TILE: 10" x 16" ^, 16" x 16" ^ SLABS: 2cm ^



Sultana FIELD TILE: 12" x 24" ^P SLABS: 2cm ^P



Veridian **DISCONTINUED**



Redwood FIELD TILE: 12" x 12" P MOSAIC: 1.5cm Stacked P MOLDINGS: Pencil Liner 5" x 12" P



Ash Restored FIELD TILE: 10" x 16" ^R, 16" x 16" ^R SLABS: 2cm ^R



Biscuit Antiqued FIELD TILE: $10'' \times 16''$ ^, $16'' \times 16''$ ^ SLABS: 2cm ^



Biscuit Restored FIELD TILE: 10" x 16" R, 16" x 16" R SLABS: 2cm R



Dearborn FIELD TILE: 3" x 12" P MOSAIC: Chevron P, Diamond P SLABS: 2cm P, 3cm P



Adair FIELD TILE: 3" x 12" P MOSAIC: Chevron P, Diamond P




Carlotta Brushed Antiqued FIELD TILE: 4" x 18" BA



Kirby Antiqued FIELD TILE: 10" x 16" ^, 16" x 16" ^ SLABS: 2cm ^



Kirby Restored FIELD TILE: $10'' \times 16''$ R, $16'' \times 16''$ R SLABS: 2cm R



Prunella Restored FIELD TILE: 10" x 16" R, 16" x 16" R SLABS: 2cm R




Dakota Antiqued FIELD TILE: 10" x 16" ^A, 16" x 16" ^A SLABS: 2cm ^A




Dakota Restored FIELD TILE: 10" x 16" $^{\rm R}$, 16" x 16" $^{\rm R}$ SLABS: 2cm $^{\rm R}$



Basalt Brushed & Flamed FIELD TILE: 16" x 24" BF



Basalt Combed FIELD TILE: 12" x 24" ^c



Silk Georgette Glyphic FIELD TILE: 8" x 24" ^G



Vulcan Glyphic FIELD TILE: 8" x 24" ^G



Monterey Flamed FIELD TILE: 12" x 24" ^F



Monterey Fabric FIELD TILE: 12" x 24" FF



Monterey Combed FIELD TILE: 12" x 24" ^c



Crema D'Orcia Bamboo FIELD TILE: 11 ½" x 23" ^B



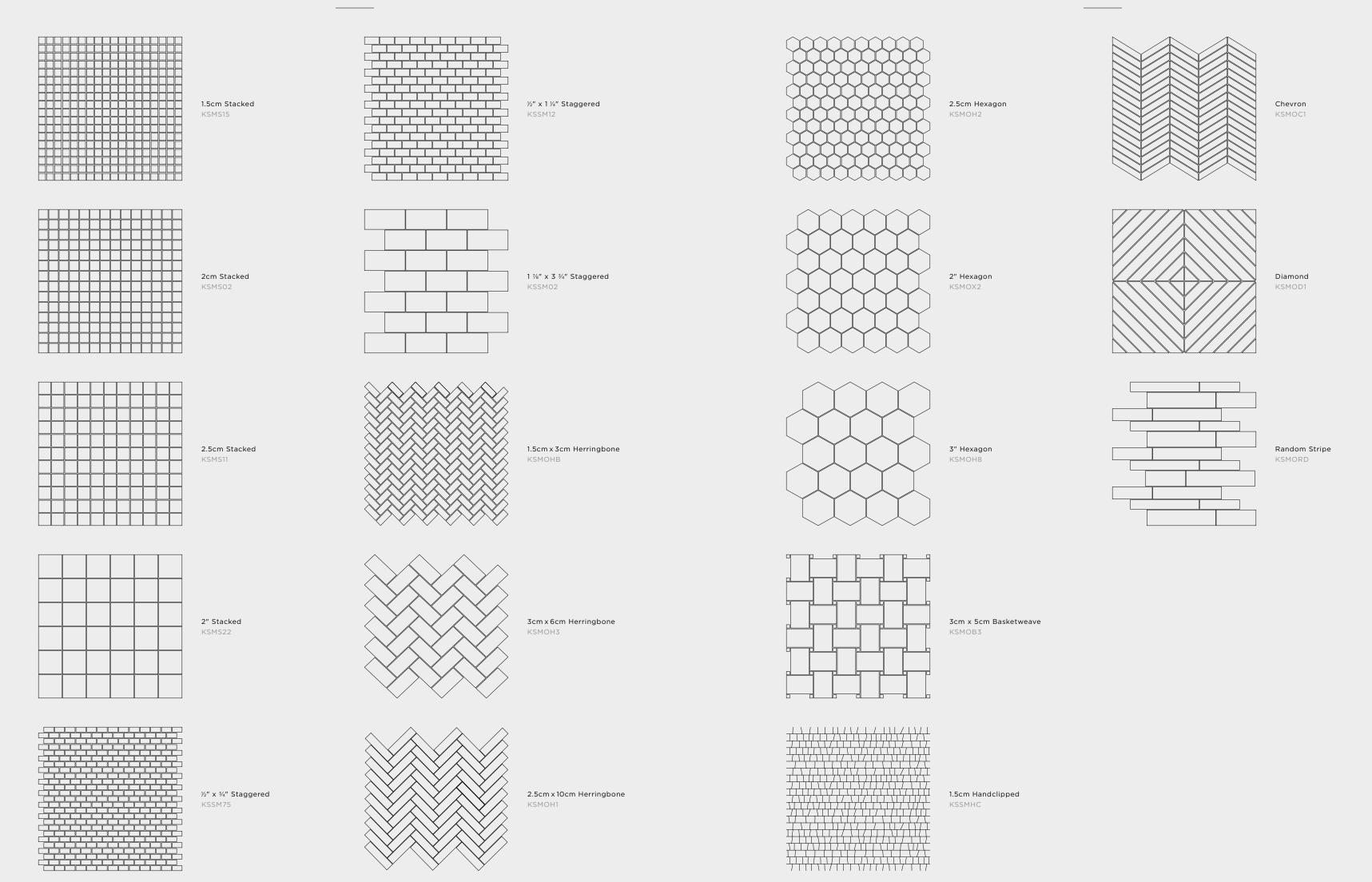
Carrara Domino FIELD TILE: 4 ½" x 7 ¾"



Vulcan Domino FIELD TILE: 4 ½" x 7 ¾"


KEYSTONE MOSAICS

KEYSTONE MOSAICS



The necessary finishing touches of surface applications are available in select stones.

From bases to liners and rails, moldings add an architectural element to walls and floors.



STONE

LIMESTONE

Limestone is the result of millions of years of seashells and bones of sea creatures settling on the ocean floor and is called a sedimentary stone.

The sediment combined with the carbon dioxide in the water to form calcium carbonate—the basic mineral component of all limestone and marble. From there, pressure on the sediment created limestone. If you examine some limestone closely, you can see that it is almost entirely composed of small shells and bones. Limestone is a hard material and suited for all interior residential applications. It must be sealed.

MARBLE

Marble is limestone that has been subjected to heat and "crystallized." In a polished finish, the surface activity is highlighted. Like limestone, it is appropriate for interior residential applications.

QUARTZITE

Quartzite began as sandstone but experienced significantly more heat and pressure—so much so that different materials in the stone fused together. Pure quartzite is usually white or light grey, with other colors coming from the presence of impurities in the stone's chemical structure. Quartzite is a hard stone, making it very resistant to chemical weathering.

TRAVERTINE

Travertine is also created from sediment but had water bubbling through it as it formed. This percolating of water generates small holes in travertine's structure. These holes can be filled with cement during the fabricating process, if desired. Travertine stones are hard and durable, so they are appropriate for interior and exterior applications (in warm climates), both residential and commercial.

SURFACE TEXTURE & FINISH

ANTIQUED (A)

Lightly distressed texture—either bush-hammered, sandblasted and/or gently brushed—with chiseled or straight edges.

BAMBOO (B)

A bamboo-like texture created by putting honed tiles under special cutting wheels that scratch their surface. Tiles can be cut into diamond-shaped decorative "domino" field tile.

BRUSHED ANTIQUE (BA)

A weathered, rustic finish devised by acid-washing stone and then texturing it with mechanical brushes, using light pressure and water to minimize friction and heat.

BRUSHED & FLAMED (BF)

Smooth, nonslip surface, achieved by softening the rough finish of flamed stone with a stiff spinning brush.

COMBED (C)

 $\label{linear etched} A \ linear \ etched/lined \ finish \ that \ is \ slightly \ brushed \ to \ remove \ roughness.$

FLAMED (F)

Nonslip rough finish created by heating stone to 3,000 °F with an acetylene torch to burst its crystalline structure.

FABRIC FINISH (FF)

A decorative machined finish with a particular design. This finish is nonslip and slightly brushed to eliminate roughness.

GLVPHIC (G)

A marble surface with an engraved, groove-like effect, handcrafted through a process that is similar to cutting wood.

HAND-HONED (HH)

Subtly undulated, hand-finished surface. Corners and distressed edges are slightly pillowed and broken, enhancing the old-world patina.

HONED (H)

Smooth but nonreflective surface.

POLISHED (P)

A reflective surface, intensified in color by the abrasives used in the polishing technique.

RESTORED (R)

Subtly undulated, hand-finished surface with chiseled or straight edges.

TUMBLED (T)

 $\label{eq:continuous} A \ worn, smooth finish with rounded edges, achieved by placing stone in a \\$ cylinder and tumbling with small rocks and water.

FLAMED & TUMBLED (FT)

A rustic texture achieved by applying a torch to stone, cutting it into small squares, and then tumbling the pieces in a vat of porcelain pebbles to smooth away roughness.



SECTION 03

FIXTURES

WASHSTANDS | SINKS | BATHTUBS

Fixtures are the essential building blocks of a classical bath. Each of our proprietary designs combines aesthetic refinement, unrivaled craftsmanship and incomparable performance. Charged with a sense of history and style, they mix effortlessly to create a space that's distinctly your own.



WASHSTANDS & SINKS WASHSTANDS & SINKS



Alden Metal Round Two Leg Single Washstand for Sink without Backsplash 5 13/16" x 20 9/16" x 29 1/2" ALWS01



Lucerne Metal Two Leg Single Washstand 36 ½ x 22 ½ x 29 ½** 100518

Metal Two Leg Single Washstand

Packaged with Sink & Slab

39" x 24" x 38 %"

LCWS01



Universal Metal Round Two Leg Single Washstand 28" x 19 15/16" x 31 ½"* UNWS22



Manchester Undermount Oval Vitreous China Lavatory Sink 17 ¼" x 14 ½" x 8"

Metal Round Two Leg Single Washstand Package with Sink and Slab Top 30" x 21" x 32 $\frac{3}{4}$ " UNWS02



Undermount Round Vitreous China Lavatory Sink 16 ¼" x 16 ¼" x 7 ½"



Alden Metal Round Two Leg Single Washstand for Sink with Backsplash 5 13/16" x 18 7/16" x 29 1/2" ALWS02



Opus Metal Round Single Two Leg Washstand 2 ½" x 2 ½" x 32 ¼"* OPWS02



Universal Metal Round Three Leg Double Washstand 56" x 19 ½" x 31 ½"* UNWS33



Manchester Undermount Rectangular Vitreous China Lavatory Sink 22 1/8" x 16 3/16" x 5 15/16" MRLVRW



Boulevard Glass Round Two Leg Single Washstand 2 11/16" x 2 11/16" x 34 11/16"* BDWS01



Palladio Metal Round Two Leg Single Washstand Only 26" x 18 ½" x 30 ½"* PAWS47



Belle Epoque Two Leg Single Console 35 1/16" x 22 3/8" x 33 3/16" BECL36





Normandy Drop In or Undermount Round Hammered Copper Lavatory Sink 15 ¾" x 15 ¾" x 7 ¼6" NOLV75



Metal Round Two Leg Single Washstand 27 $^{15}\!\%6''$ x 19 $^{13}\!\%6''$ x 32 $^{3}\!\%4''*$ CRWS43

Metal Round Two Leg Single Washstand Packaged with Sink & Slab Top 30" x 21" x 34"



Metal Four Leg Single Washstand 36 ¾6" x 22 ¾6" x 32 ½6"* 100519

Metal Four Leg Single Washstand Packaged with Sink & Slab 39" x 24" x 38"



Palladio Vitreous China Pedestal Lavatory Sink 22 ⁷/₁₆" x 18 ³/₈" x 36 ⁷/₈" PAPL02



Normandy Drop In or Undermount Rectangular Hammered Copper Lavatory Sink 22 ¹³/₁₆" x 14 ³/₄" x 5 ¹/₁₆"



Metal Round Two Leg Single Washstand 39 ½" x 23 %" x 34"* ETWS47



Pratt Metal Four Leg Single Washstand 28" x 20" x 32"* PRWS01



Palladio Vitreous China Pedestal Lavatory Sink 28 ¾" x 21 ¾6" x 38 ½" PAPL06



Saxby Drop In or Undermount Oval Single Glazed Vitreous China Lavatory Sink 17 ¹³/₁₆" x 15 ½6" x 7 ½6" SALV24



Fielding Metal & Wood Four Leg Single Washstand 40 ½" X 22 ¾6" X 32 ¾6"*

Metal & Wood Four Leg Single Washstand Packaged with Sink & Slab 42" x 23 ¾" x 38"



Pratt Metal Five Leg Double Washstand 56 1/16" x 20" x 32"* PRWS02



Hancock Round Vessel Vitreous China Lavatory Sink 15 ¼" x 15 ¼" x 6 13/16" HALV01



Round Vessel Marble Lavatory Sink 5 ³/₄" x 15 ³/₄" x 6" with Flat Bottom TNLV01



Metal & Wood Four Leg Double Washstand 64 ½" X 22 %6" X 32 $^{13}\%$ 6"* FDWS02



Universal Metal Round Four Leg Single Washstand 28" x 20" x 31 ½"* UNWS28

Metal Round Four Leg Single Washstand Packaged with Sink & Slab Top 30" x 21" x 32 3/4" UNWS04



Manchester Drop In Round Vitreous China Lavatory Sink 13 $\frac{1}{4}$ " x 13 $\frac{1}{4}$ " x 8 $\frac{3}{4}$ " MRLVKO

Drop In Oval Vitreous China Lavatory Sink 19 ¼" x 15 ½" x 8 ¼" MRLVCO



Universal Drop In or Undermount Rectangular Vitreous China Lavatory Sink 22 ¼" x 16 ¾" x 7 ½" UNLV22

Candide Freestanding Oval Cast Iron Bathtub, Keystone Field Tile 18" x 18" in Imperial Danby Honed

BATHTUBS



Clothilde 70" x 33" x 29" Freestanding Oval Copper Bathtub



Chesterfield 71" x 34 7/16" x 25" Freestanding Rectangular Bathtub with Center Drain and Bun Feet CFBT04



Candide 65" x 28" x 28" Freestanding Oval Cast Iron Bathtub CDBT19



Classic 72" x 37" x 22" Right Hand Air and Whirlpool Oval Bathtub with Center Drain CLAW5R



70" x 30" x 27" Freestanding Oval Cast Iron Bathtub MABT01



Classic 72" x 36" x 21" Right Hand Whirlpool Rectangular Bathtub with Center Drain CLWP1R



71" x 33" x 20" Right Hand Air and Whirlpool Rectangular Bathtub with End Drain



Santry 67" x 31" x 22" Freestanding Cast Iron Oval Bathtub SNBT67



Colette 70" x 32" x 24" Freestanding Oval Bathtub CBBT01



Saxby 61" x 30" x 19" Drop In Oval Cast Iron Bathtub without Feet SABT27





Empire 71" x 34 ½" x 24" Freestanding Rectangular Bathtub EMBT01





Saxby 61" x 30" x 23" Freestanding Oval Cast Iron Bathtub with Feet SABT61

70" x 30" x 24" Freestanding Oval Cast Iron Bathtub with Feet SABT70



Empire 66 ½" x 34 ¼" x 24" Left Corner Rectangular Bathtub with End Drain EMBT02

66 ½" x 34 ¼" x 24" Right Corner Rectangular Bathtub with End Drain EMBT03



Cambridge 71" x 32" x 21" Rectangular Cast Iron Bathtub with End Drain



70" x 34" x 24" Freestanding Bathtub NIBT70

SECTION 04

THE MUST-HAVES

LIGHTING | KNOBS, PULLS & HINGES | BARS, SHELVES & HOOKS | MIRRORS BATH FURNITURE | COUNTERTOP ACCESSORIES | TOWELS & TEXTILES

Not just for special occasions, these functional objects are necessary elements in a well-appointed bath. Match materials and finishes to your core components, or create a layered mix that defines truly personal style.





Addair Wall Mounted Single Sconce with Glass Shade ADLT01

Wall Mounted Double Sconce with Glass Shade ADLT02



Blue Note Wall Mounted Single Arm Sconce with Fabric Shade



Fairfax Wall Mounted Single Arm Sconce with Glass Shade FALT01



Helio Wall Mounted Single Arm Sconce with Glass Shade HOLT02



Arundel Wall Mounted Single Arm Sconce with Glass Shade AULT01



Compass Wall Mounted Single Arm Sconce with Glass Shade CMLT01



Foro Wall Mounted Single Sconce with Fluted Glass Shade FRLT02

Wall Mounted Double Sconce with Fluted Glass Shade FRLT03



Marley Wall Mounted Single Arm Sconce with Fabric Shade MLLT01



Arundel Ceiling Mounted Small Pendant with Glass Shade AULT03

Ceiling Mounted Large Pendant with Glass Shade AULT04



Compass Ceiling Mounted Small Pendant with Glass Shade CMLT02

Ceiling Mounted Large Pendant with Glass Shade CMLT03



Wall Mounted Single Arm Sconce with Glass Shade

FRLT01

Foro



Navigator Wall Mounted Single Arm Sconce with Glass Shade

NALT01



Aurora Wall Mounted Single Arm Sconce with Glass Shade AALT02



Deska Wall Mounted Sconce DKLT01



Ceiling Flush Mount Small with Glass Shade FRLT05

Ceiling Flush Mount Large with Glass Shade FRLT06

Ceiling Mounted Pendant with Glass Shade



Newell Wall Mounted Single Arm Sconce with Fabric Shade NELT01



Sargent Wall Mounted Single Arm Sconce with Glass and Porcelain Shade

SRLT01



Ceiling Mounted Small Pendant with Glass Shade

Ceiling Mounted Large Pendant with Glass Shade AALT01



Dewey Wall Mounted Single Arm Sconce with Fabric Shade DWLT01

Wall Mounted Single Arm Sconce

with Fabric Shade



Hamilton Wall Mounted Single Arm Sconce with Glass Shade HMLT01



Torrey Ceiling Mounted Large Pendant with Glass Shade TOLT04

KNOBS, PULLS & HINGES



Aero Cylinder Knob

1" 1 ¼" AEHW10 AEHW14



Fallbrook Leather Knob

1½" 1½" FKHW01 FKHW05



Aero Pull

4" 6" AEHW04 AEHW06



Napa Leather Pull

4" 8" NPHW04 NPHW08



Rockport Leather Pull

6" RKHW06



Boothbay Hinge

3 ½" **6** ½" BBHW01 BBHW02



Aero Post Knob

1" 1 ¼" AEHW01 AEHW02



Foro Fluted Knob

1 3/4"

FKHW06

1" 1 ¼" FRHW01 FRHW02



Cushing Pull

3" 4" CHHW04





Paddock Drop Pull

12"

NPHW12

3 ¾" PCHW01



Stockton Walnut Pull

3" SKHW03



Harpswell Hinge

4 ½" HWHW01



Boulevard Knob

1 ¼" 1 ½" BDHW11 BDHW10



Rondelle Knob

1 1/4" 1 1/2" ROHW01 ROHW02



Dorland Hammered Pull

1 ¾" 4"
DRHW01 DRHW02



Paddock Pull

4" 6" PCHW06



Stockton Walnut Pull

6 ¼" 12" SKHW06 SKHW12



Salem Hinge

3" SMHW01



Camden Knob

1 ¼" 1 ½" CAHW01 CAHW02



Steward Knob

1½" 1¾" SWHW03 SWHW04



Dorland Smooth Pull

1¾" 4"DRHW03 DRHW04



Paragon Pull

4 ¼" 9" PGHW09



Stockton Metal Pull

3" SKHW04



Aero Shelf Bracket

6" 9" AEBK06 AEBK09



Cushing Knob

7%" CHHW01



Stockton Walnut Knob

1 1/4" SKHW01



Fallbrook Leather Pull

1 ¾" EKHW02



Portsmouth Pull

4" 6" PHHW04 PHHW06



Stockton Metal Pull

6 ¼" 12" SKHW07 SKHW13



Knob

1" 1 ½" EAHW10 EAHW14



Tremont Knob

%" TZHW01



Fallbrook Leather Pull

4 1/4" FKHW04



Redondo Pull

3 1/16" 4 1/1/16" REHW03 REHW04



Tremont Pull

3" 4" TZHW03 TZHW04

6" TZHW06



Etoile Metal Knob

1" 1 ¼" ETHW10 ETHW15



University Knob

1" 1 ½" UNHW11 UNHW12



Riverside Leather Pull

4" 12" RVHW04 RVHW12



Wilshire Leather Pull

1 ¼" WHHW01



Etoile Porcelain Knob

1" 1 ¼" ETHW11 ETHW14



Waterworks Martini Knob

1" 1 1 1/4" WWHW22



Rockport Leather Strap Pull

1 1/4" RKHW01



Wilshire Leather Pull

WHHW06 WHHW09

12" WHHW12 BARS, SHELVES & HOOKS



Aero Single Robe Hook AERH01



Aero Wall Mounted Three Piece Paper Holder AEPH01



Aero Wall Mounted Towel Ring AETBO4



Boulevard Single Tier Shelf BDSF24



Aero Double Robe Hook AERHO2



Boulevard Wall Mounted Three Piece Paper Holder BDPH19



Foro
6" Wall Mounted Towel Ring
FRTB01



Etoile Etoile 25 %" Metal Hotel Rack ETHR01



Boulevard Single Robe Hook BDRH28



Etoile Wall Mounted Swing Arm Paper Holder ETPH37



Aero 24" Single Metal Towel Bar AETB24



Etoile Single Tier Shelf ETSF24



Etoile Single Robe Hook ETRH19



Etoile Wall Mounted Covered Paper Holder ETPH47



Boulevard 24" Single Metal Towel Bar BDTB01



Etoile Wall Mounted Rectangular Shower Caddy ETSC01



Etoile Double Robe Hook ETRH63



Foro
Wall Mounted Three Piece
Paper Holder
FRPH01



Boulevard 24" Single Crystal Towel Bar BDTB03



Etoile 28" Freestanding Metal Towel Rack ETTB93



Foro Single Robe Hook FRRH01



Etoile 24" Single Glass Towel Bar ETTB01



Foro 24" Single Metal Towel Bar FRTB24



Aero Knob, Asscher Soap Dish, Boulevard Knob, Crystal Mirror, Foro Flush Mount, Marseille Hand Towel & Wash Towel, Paddock Pull, Pierre Soap Dish, Soap Dispenser & Tray, Rondelle Knob, Steward Knob



Crystal Metal Oval Wall Mounted Tilting Mirror 25 1/6" x 29 15/6" x 2 3/4" CRMR43



Opus Metal Rectangular Wall Mounted Stationary Mirror 25" x 32 ½" x 1 ½" OPMR32




Crystal Metal Rectangular Wall Mounted Tilting Mirror 25 1/16" x 29 15/16" x 2 3/4" CRMR48



Crystal Freestanding Small 7 ¼" Diameter Magnifying Mirror CRMR30

Freestanding Large 7 ¼" Diameter Magnifying Mirror CRMR68



Crystal Wall Mounted Oval Mirror on Bar 24" x 2 ½" x 42 ¾6" CRMR51



Crystal Wall Mounted 7 ¼" Diameter Magnifying Extension Mirror



Crystal Wall Mounted Rectangular Mirror on Bar 19 ½" x 2 ½" x 48" CRMR50



Crystal
Wall Mounted 6 ¼" Diameter
Magnifying Extension Mirror
CRMR41



Concord Wall Mounted Oval Mirror 19" x 1 ¼" x 33 ¼"



Waterworks
Wall Mounted 9 3/4" Diameter
Magnifying and Illuminating
LED Extension Mirror
WWMR14



Daphne Metal Rectangular Wall Mounted Trifold Mirror 42 ¾" x 26 ¾" x 1" DPMR01



Easton Metal / Vinyl Rectangular Stool 18" x 10" x 16 ½" EASTO4



Latchet Wall Mounted Round Mirror 23 ½" x 1½" x 37 ½" LTMR01



Easton Etagere with Clear Glass 14" x 14" x 26" EAETO6

BATH FURNISHINGS



Ambra



Asscher*



Boardman







Fleuron













Canter*

Cavea

Dorset

Equus

Cella

Figura













Engine Turned Pewter*

Luster

Pierre

Estrela*

Gotham*

Marseille*

Exquisite Custom Cabinetry

Infinitely versatile and customizable, our expertly crafted cabinetry comes in a range of timeless styles, colors and finishes—all designed to bring order and artistry to your space. Personalize your selection inside and out: each of our proprietary designs creates a rare, collected look that transcends eras. You'll also enjoy access to our exceptional range of design and project management services. Our skilled experts will guide you through the process.

For more information, contact a showroom or visit waterworks.com/cabinetry.



Everything we do at Waterworks is focused on creating an outstanding experience for our clients.

DESIGN SPECIALISTS

World-class service is important to us. From inspiration to installation, our knowledgeable design consultants give you access to a rich heritage of expertise like no other.

SERVICE EXCELLENCE

Shop our selection in-store, online or by phone. Our full-service experts will confirm your order within 24 hours and review all the details to ensure that your project flows as smoothly as possible.

TECHNICAL SUPPORT

Our comprehensive support teams and materials offer professional designers and contractors the precise tools they need to specify, install and service our products.

Showrooms

Scottsdale, AZ 2732 North 68th Street 480.946.2550

Los Angeles, CA

8431 Melrose Place 310.289.5211

San Francisco, CA 155 Rhode Island Street 415.431.7160

Denver, CO 601 S. Broadway, Suite X 303.282.6800

Greenwich, CT 23 West Putnam Avenue 203.869.7766

Georgetown, DC 3314 M Street NW 202 333 7180

Miami, FL 167 NE 39th Street 305.573.7593

Atlanta, GA 1 West Paces Ferry Road NW 404.266.1080

Chicago, IL 222 Merchandise Mart Plaza Suite 136 312.527.4668

Boston, MA 1 Design Center Place Suite 19-120W 617.951.2496

New York, NY 7 East 20th Street 212.254.6025

New York, NY 215 East 58th Street 212.371.9266

New York, NY - Kitchen 979 3rd Avenue, Suite 134 Entrance on 59th Street 212.371.9266

Dallas, TX 1525 Hi Line Drive, Suite A 214.749.0465

International Showrooms

Bangkok, Thailand Opening Fall 2019

906 Sukhumvit 55 (Thonglor) +6662.878.0707

579-581 King's Road SW6 2EH +44 (0)207.384.4000

London, UK

Outside Sales Consultants

Southampton, NY Janet Calabrese 631.566.0980

Philadelphia, PA Rick Mead 215.756.4205

Hospitality & Multi-Unit Residential

Los Angeles, CA Southern California & Hawaii Region

310.492.7045

San Francisco, CA Northern California Region 415.431.7160 ext 6651

Washington, DC DC, Mid-Atlantic & South 202.333.7180

West Palm Beach, FL Southeast & Caribbean Region 561.373.3933

New York, NY New York Metro & Northeast Region 212.254.0231 ext. 1

London, UK UK & International Region +44 (0)207.384.4008

All Other Inquiries waterworks.com/commercial 203.546.6196

Partners

Birmingham, AL 205 323 5616

Los Altos, CA Cabochon North 650.209.5097

La Jolla, CA

Cabochon Tile & Stone

858 454 8798 Jacksonville, FL

Hollingsworth 904.396.3131

Jupiter, FL Miller's Fine Hardware 561.746.4800

Tampa, FL Hollingsworth 813.644.7202

West Palm Beach, FL Miller's Fine Hardware

Ketchum, ID Rocky Mountain Hardware 208.726.2345

Lexington, KY Willis Klein 859.254.1123

Louisville, KY Willis Klein 502 244 7077

Bloomfield Hills, MI Russell Hardware Company 248.644.0100

Minneapolis, MN Montaggio 612.333.6264

St. Louis, MO Immerse 314.375.1500

Charlotte, NC Bird Decorative Hardware & Bath 704.344.9955

Raleigh, NC Bird Decorative Hardware & Bath 919.833.5580

> Wilmington, NC Bird Decorative Hardware & Bath 910.973.6293

Bedford Heights, OH Edelman 216.591.0150

Columbus, OH Carr Supply 614.252.7883

Westlake, OH Edelman 440.808.0315

Oklahoma City, OK Motif Hardware 405.408.4975

Portland, OR Chown Hardware 800.452.7634

Charleston, SC Bird Decorative Hardware & Bath 843.577.5440

Austin, TX Alexander Marchan 512.462.1444

Olmos Park, TX Alexander Marchant 210.320.2093

Salt Lake City, UT Mountain Land Design 801.466.0990

Bellevue, WA Chown Hardware 800.574.4312

Jackson, WY Rocky Mountain Hardware 307.732.0078

International Partners

Calgary, AB Empire Kitchen & Bath 403.214.1624

Vancouver, BC Cantu Bathrooms & Hardware Ltd. 604.688.1252

Toronto, ON Gingers 416.787.1787

Los Cabos, BCS, MX +52 (624)172.6510

Mexico City, MX +52 (55)5202.1408

Germany Material + Konzept

Oettingenstrasse 30 80538 Munchen +49 89 2323 9886 - 0

France Outside Sales Consultant L & D Conseil pour Waterworks + 33 6 78 36 69 69

Catalog

Direct Sales 800 899 6757

Waterworks is a registered trademark of Waterworks IP Company, LLC. While Waterworks uses reasonable efforts to include accurate and up-to-date information and photographs in the catalog and on the website Waterworks makes no warranties or representations as to the accuracy of this information and these photographs. Waterworks assumes no liability or responsibility for any errors or omissions in the content or photographs in the catalog or on the website.

